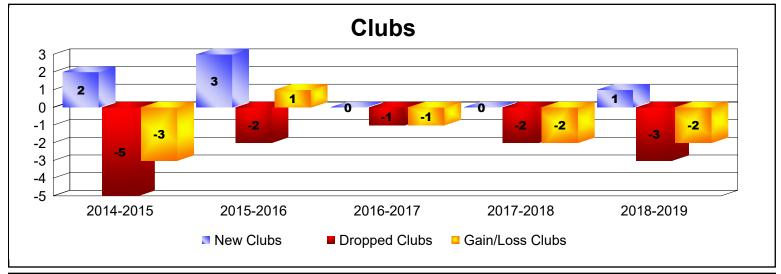
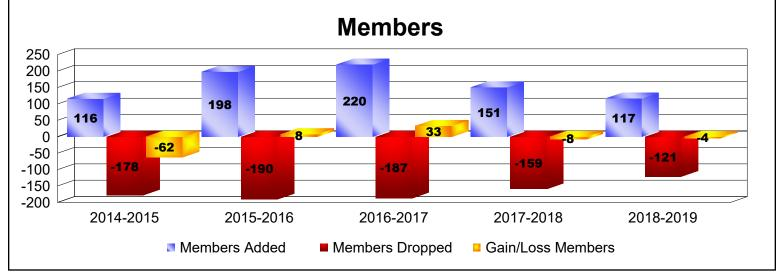
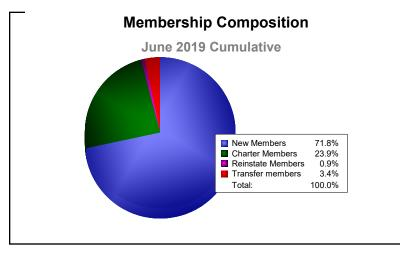
District 116 B

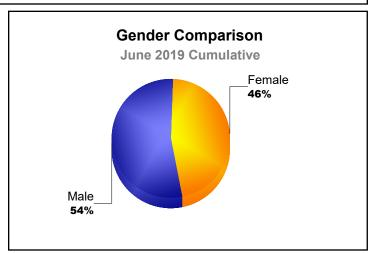
As of June 2019 Cumulative

Year	New Clubs	Dropped Clubs	Gain/ Loss Clubs	New Members	Charter Members	Reinstate Members	Transfer Members	Total Member Added	Total Members Dropped	Gain/ Loss Members
2014-2015	2	-5	-3	61	47	4	4	116	-178	-62
2015-2016	3	-2	1	117	68	6	7	198	-190	8
2016-2017	0	-1	-1	208	6	1	5	220	-187	33
2017-2018	0	-2	-2	134	2	3	12	151	-159	-8
2018-2019	1	-3	-2	84	28	1	4	117	-121	-4
Average	1	-3	-1	121	30	3	6	160	-167	-7









MBR0065 Page 1 of 1 10/23/2019 1:29:17PM